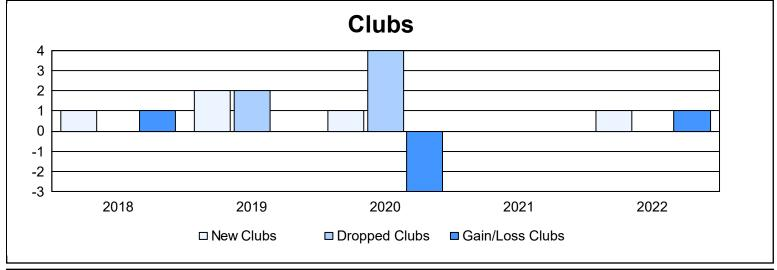
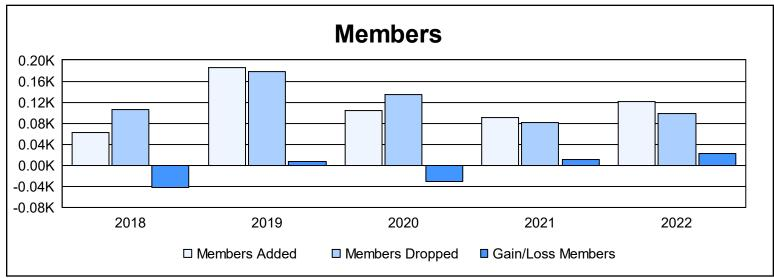
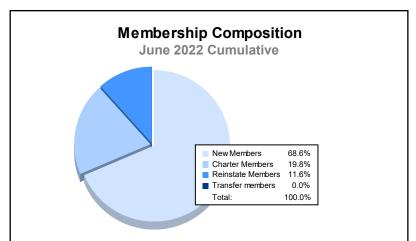
District 51 C

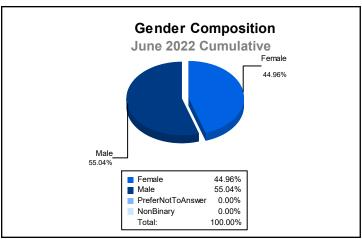
As of June 2022 Cumulative

Year	New Clubs	Dropped Clubs	Gain/ Loss Clubs	New Members	Charter Members	Reinstate Members	Transfer Members	Total Member Added	Total Members Dropped	Gain/ Loss Members
2017-2018	1	0	1	29	32	2	0	63	106	-43
2018-2019	2	2	0	131	52	2	1	186	179	7
2019-2020	1	4	-3	75	24	1	4	104	134	-30
2020-2021	0	0	0	86	2	3	0	91	81	10
2021-2022	1	0	1	83	24	14	0	121	98	23
Average	1	1	0	81	27	4	1	113	120	-7









MBR0065 Page 2 of 2 9/12/2022 2:34:09PM